

# OPTIDRIVE™ COØIVert



# DESIGNED FOR ROTARY & SCROLL COMPRESSOR CONTROL



7 – 20A 200V Single Phase Input 14 – 75A 400V Three Phase Input

# SPECIFICALLY DESIGNED FOR MACHINE BUILDERS TO OPTIMISE THE PERFORMANCE OF ROTARY AND SCROLL COMPRESSORS



### **Motor Technology & Safety**

Accurate starting torque to ensure hermetic BLDC / PM Rotary and Scroll compressors start smoothly under all operating conditions.

Configurable start-up profile with independent acceleration ramps to precisely match the compressor manufacturers requirements.

Integrated high-performance EMC (Electro-Magnetic Compatibility) filters provide C2 compliance for conducted emissions and C1 compliance with optional external filter.

### Save Energy

Improved system performance (COP) by modulating the compressor speed to match the cooling demand.

Suction pressure set-point control carried out by the application controller or directly in the drive. This matches the speed of the compressor to the system demand reducing the error around the set-point (under/over shoot) in the evaporator, saves 4% energy per 1-degree Kelvin difference.

Rotary & Scroll compressors provide a wide operating range, typically 20 rps (1200 rpm) to 120 rps (7200 rpm). This means that the compressor can operate at very low speed, when cooling demand is low, resulting in fewer compressor start stops.

## **Reduced Maintenance Costs**

Extended speed range means less stop-starts, providing longer compressor life.

Soft starting reduces the mechanical stress at compressor start up, which extends compressor life.

## THE OBVIOUS CHOICE...



-20 to +60C ambient temperature rating



Through panel mounting solution



Locked Rotor Protection (Class B software)



Modbus RTU onboard



Oil Return Feature



Coldplate solution

# TYPICAL APPLICATIONS



 $\checkmark$ 



Compressor demagnetization protection

60730 certified – Class B software for compressor overload, locked rotor with input and output phase loss protection

# **OPTIDRIVE**<sup>™</sup> CO⊘lvert



A2L Lightly flammable A3 Highly flammable

IM

IE2 & IE3

Induction

Motors

## PRECISE AND RELIABLE CONTROL FOR IE2, IE3, IE4 & IE5 MOTORS

**BLDC** 

Brushless DC

Motors

## **UP TO 5 YEAR WARRANTY**

PM

AC Permanent

Magnet Motors

World class reliability leading to three years warranty as standard, extendable to five years.

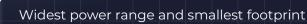
> Compliance with C2 conducted emissions for all ratings without the need for external filters. Cl compliance achievable with external filter option.



 $\mathbf{V}$ 

 $|\checkmark$ 

No need for external chokes



Separate Stop Ramp avoid unwanted pump-down

3 years warranty as standard

extended warranty available



A3 & A2L Refrigerant compatible





Years

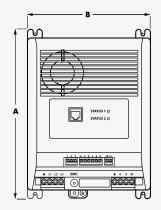
/arranty\_Plus







## **HEATSINK VERSION**



В

6.5

7.6

9.4

9.4

mm

165

194

240

240

Δ

8.9

10.9

14.3

14.3

mm

226

278

364

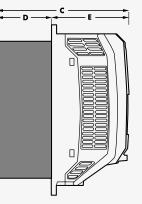
364

Size 2

Size 3

Size 4

Size 5



D

2.8

3.3

3.9

4.2

mm

72

84

98

107

С

7.0

7.9

9.1

9.4

177

200

231

240



Through panel mounting allows the drive power electronics to be cooled by the chilled air.

Allowing OEM's to select the smallest electrical panel size, for the control electronics, while safely removing the heat generated by the drive, and maintaining IP rating.

## **COLDPLATE VERSION**

E

4.1

5.2

5.2

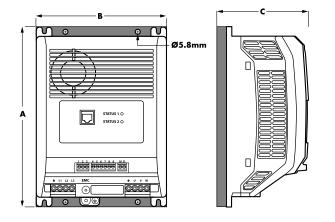
4.6

104

116

133

133



	Α		E	3	С		
	mm	in	mm	in	mm	in	
Size 2	226	8.9	165	6.5	114	4.5	
Size 3	278	10.9	194	7.6	126	5.0	
Size 4	364	14.3	240	9.4	140	5.5	
Size 5	364	14.3	240	9.4	141	5.5	

Specifications are identical to the standard Coolvert except the heatsink is replaced with a flat aluminium coldplate. This allows the Coolvert to be fixed to a device containing its own heat exchanger which then dissipates the heat from the drive.

## **OPTIONS FOR COMMISSIONING & DIAGNOSTICS**

### **Optistick Smart**

### OPT-3-STICK-IN

Rapid Commissioning Tool

- Copying, backup and restore of drive parameters
- Bluetooth interface to a PC running OptiTools Studio or the OptiTools Mobile app on a smartphone
- Onboard NFC (Near Field Communication) for rapid data transfer



## **RJ45 Splitter**

### OPT-J45SP-IN

Ideal for simple and fast connection of Modbus RTU/ CAN networks



## Optipad

## OPT-3-OPPAD-IN

Remote Keypad with TFT Display



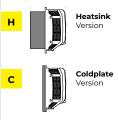
# SPECIFICATIONS

	kW	НР	Amps	Size	
	1.5	2	7.0	2	C١
200-240V±10%	3	4	12	2	C١
1 Phase Input	4	5.5	16.0	2	C١
	5.5	7.5	20.0	2	C١
	5.5	7.5	14	2	C١
	7.5	10	18	2	C١
	11	15	24	2	C١
	15	20	30	3	CV
380–480V ± 10% 3 Phase Input	18.5	25	39	3	C١
5 Fliase input	22	30	46	4	CV
	30	40	58	4	C١
	37	45	65	5	C١
	40	50	75	5	C١

4	and shirt	Ŧŗ,	riame Si	Voltage Coq	A ALIVAC	%), , , , , , , , , , , , , , , , , , , ,	The of the	# ENC FILLE DUCE DIAC	reatsint Co.	Coluer Pechate	16000U
~v/		2	2	0070		1	F	#	Р		
CV CV	-	2	2	0120	-	1	F	#	P		Re wit
CV CV CV		2	2	0160		1	F	#	P		
~v	-	2	2	0200	-	1	F	#	P		He
		Ĩ	Ĩ	0200		1	1	- T	i.		
CV	-	2	4	0140	-	3	F	#	E		н
CV	-	2	4	0180	-	3	F	#	Е		
CV CV CV	-	2	4	0240	-	3	F	#	Е		
CV	-	3	4	0300	-	3	F	#	Е		
CV	-	3	4	0390	-	3	F	#	Е		С
CV CV	-	4	4	0460	-	3	F	#	Е		
CV	-	4	4	0580	-	3	F	#	Е		
CV	-	5	4	0650	-	3	F	#	Е		
CV CV	-	5	4	0750	-	3	F	#	Е		

**Replace #** in model code with colour-coded option

#### Heatsink/Coldplate



Input Ratings	Supply Voltage	200 - 240V ± 10% 380 - 480V ± 10%	Safe Torque Off (STO)	IEC 61800-5-2:2016	SIL 3			
	Supply Frequency	48–62Hz	. ,	UL 61800-5-2:2022	SIL3			
	Displacement Power	> 0.98		Independent Approval	TUV Rheinland / UL			
	Factor		Maintenance & Diagnostics	Fault Memory	Last 3 trips stored with time stamp			
	Phase Imbalance Inrush Current	3% Maximum allowed < rated current	Diagnostics	Data Logging	Logging of data prior to trip for diagnostic purposes			
Output Ratings	Output Power	200V: 7.0A to 20A 400V: 14A to 75A		Monitoring	Hours Run Meter kWH			
	Overload Capacity	130% rated current for 10s	Conformance	The Coolvert product range conforms to the relevant safety provisions of the following council directives: 2014/30/EU (EMC), 2014/35/EU (LVD), 2006/42/EC (Machinery Directive), 2011/65/EU (RoHS 2) and 2009/125/EC (Eco-design) Design and manufacture is in accordance with the following harmonised European standards:				
	Output Frequency	0-500Hz						
	Acceleration Time	0.01 – 600 seconds						
	Deceleration Time	0.01 – 600 seconds						
	Typical Efficiency	> 98%		BSEN 61800-5-1: 2007 & A1: 2017	Adjustable speed electrical power drive syst Safety requirements. Electrical, thermal and energy.			
Ambient Conditions	Temperature	Storage: -40 to 70°C Operating: -20 to 60°C		DOEN (1000 7.0010	Adjustable speed electrical power drive syste			
	Altitude	Up to 1000m ASL without derating Up to 2000m maximum		BSEN 61800-3:2018	Part 3: EMC requirements and specific test methods (IEC 61800-3:2017).			
	Humidity	95% Max, non condensing			Adjustable speed electrical power drive syste Part 9-2: Ecodesign for power drive systems, motor starters, power electronics and their			
	Vibration	Conforms to EN61800-5-1		BSEN 61800-9-2:2017	driven applications – Energy efficiency indica for power drive systems and motor starters (I 61800-9-2:2017).			
Enclosure	Ingress Protection (IP)	Front IP20 Rear (Through Panel Mounting) IP55		BSEN 60529: 1992	Specifications for degrees of protection prov			
	Coated PCBs	Designed for operation in 3S2/3C2 environments		& A2: 2013	by enclosures			
Programming	Modbus RTU (RS485)	according to IEC 60721-3-3 Modbus RTU on Pluggable terminals and		BSEN 61800-5-2:2017	Adjustable speed electrical power drive syst [as relevant] Part 5-2: Safety requirements – Functional (IEC 61800-5-2:2016). cUL Listed cUR Recognised for the coldplate variants			
	PC Tools	through RJ45 port PC Tools software for Diagnostics and		UL 61800-5-1				
	1 0 10015	parameter configuration (RJ45 port only)						
	Keypad	Optional Remote Keypad with TFT display for diagnostic and programming		BSEN 61000-3-12: 2011	Electromagnetic compatibility (EMC) - Part 3-12: Limits - Limits for harmonic currents produced by			
	Smartphone app	Optitools Mobile		55ER 01000-5-12.2011	equipment connected to public low voltage systems with input current >16 A and ≤ 75 A per phase			
Control	PWM Frequency	4–32kHz						
Specification	Control Modes	Modbus RTU (RS485) Terminal Control Digital / Analogue Terminal Control PI mode Master / Slave Mode		BSEN 61000-3-2:2019 (single phase input variants only)	Electromagnetic compatibility (EMC).Limits - Limits for harmonic current emissions (equipment input current ≤16 A per phase)			

## www.invertekdrives.com

#### INVERTEK DRIVES LIMITED UK Headquarters

Offa's Dyke Business Park Welshpool, Powys, UK SY21 8JF Tel: +44 (0)1938 556868 Fax: +44 (0)1938 556869 Email: sales@invertekdrives.com



